

PRECIOSA ORNELA introduces seed beads and beads from the PRECIOSA Traditional Czech Beads brand.

PRECIOSA Rocailles

ART No.: 311 19 001; 331 19 001; 331 39 001

Size: 7/0









BEAD SHOP ZÁSADA

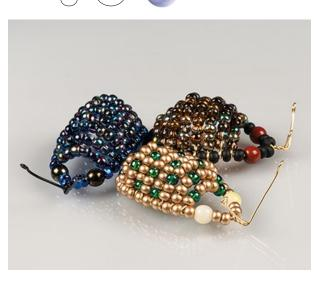
468 25 Zásada +420 488 117 743 beadshop@preciosa.com 50°41'49 N, 15°15'55 E

GLASS SHOP DESNÁ

Krkonošská, 468 61 Desná +420 488 117 525 glassshop@preciosa.com 50°45'41 N, 15°19'7 E

preciosa-ornela.com facebook.com/PreciosaOrnela

June 2014 © PRECIOSA ORNELA, a.s.





Traditional Czech Beads

COLOREUL BEETLES MADE FROM CZECH SEED BEADS

Traditional Czech Beads

PRECIOSA

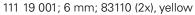
The creation of animals using seed beads and wires is nothing new. All you need is imagination and you can make almost anything. Thanks to the relatively simple process, your very first piece of beadwork may be these very beetles. Even young children can do it with a little help. Thanks to the wide range of colors and sizes of PRECIOSA Traditional Czech Beads, you can be inspired and create your own combinations and new types of beetles or animals. The beetles can be used as decorations, original pieces of jewelry, pendants or talismans. Children will be sure to love the fact that they can create their own handmade beetle or any other animal.

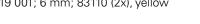
PRECIOSA ORNELA wishes you many ideas and much inspiration and joy when beadworking.

Materials and Tools:

A potato beetle

PRECIOSA Rocailles (R7) 311 19 001; 7/0; 83110 (42x), yellow 331 39 001; 7/0; 23980 matt (62x), black



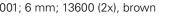


A ladybird

PRECIOSA Rocaille (R7) 311 19 001; 7/0; 93190 (54x), red

331 39 001; 7/0; 23980 matt (50x), black

111 19 001; 6 mm; 13600 (2x), brown



A Striped beetle

PRECIOSA Rocailles (R7) 331 19 001; 7/0; 16298 (42x), pink

331 19 001; 7/0; 19135 (28x), a purple iris

111 19 001; 6/0; 23980/59155 (2x), iris



Metal components:

0.80 mm wire (any galvanised finish according to the used material)

needle nose pliers; flat nose pliers



Difficulty: •••••

Procedure:

We will try to make two types of beetles; an oval one and a rounder one. The keratinous wing casing will be created using rocaille "ribs" strung on a wire. Connect a loop to the wire. String the given number of **R**7. Shape them in an arch. Cut the wire about 0.80 - 1 cm from the rocailles. Connect the final loop. Both the loops, the beginning and the end one, are now in a single plane.



Grasp the wire between the points of the needle nose pliers, as close as possible to points. Twist the wire around the point. Once the loop has been completed, gently pull the pliers back. The wire should break immediately beneath the loop. The loop should be in the centre above the remaining wire. It can be straightened using the flat nose

COLOREUL BEETLES MADE FROM CZECH SEED BEADS

The round beetle

Working from the beetle's abdomen forward: the 1st rib - 6x, the 2nd rib - 8x, the 3rd rib -10x, the 4th, 5th and 6th ribs – 12x, the 7th rib - 10x, the 8th rib - 8x.

Start with 2x **R**7. Add a 6 mm bead and 1x **R**7. String the ribs onto the wire. String the loops with 1x **R**7 between them. The abdomen consists of 6x R7. Twist the wire. String the end loops of the ribs with 1x R7 between each of them. Finish with 1x R7, a 6 mm bead and 2x **R**7. Put both ends of the wire together. Twist them together two or three times. Tighten them as much as possible. Create the antennae. Cut off the wires about 2 cm from the twist. Connect the loops to them.





The oval beetle

Working from the beetles abdomen forward: the 1st rib – 6x, the 2nd rib – 8x, the 3rd to 7th ribs -10x, the 8th rib -8x, the 9th rib -6x. Start with 2x R7, the 6 mm bead and 1x R7. String the ribs onto the wire. String the loops with 1x R7 between them. The abdomen consists of 6x R7. Twist the wire. String the end loops of ribs with 1x R7 between then. Finish it off with 1x R7, a 6 mm bead and 2x R7.

Put the ends of the wires together and twist them two or three times as tightly as possibly. Cut the wires about 2 cm from the twist. Link the loops to them.

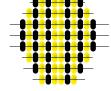







The potato beetle





The ladybird





The striped beetle



